



## TURBINE WAY SUNDERLAND

Turbine Business Park / Sunderland / SR5 3NZ What3words /// rewarding.patch.grid

## TO LET AVAILABLE IMMEDIATELY Two Industrial Units

TB68 - 68,458 sq ft TB51 - 51,376 sq ft

Capacity for Rooftop Solar PV

**LET ASSETS** TB29 - 29,429 sq ft TB20 - 20,236 sq ft

## Situation

Turbine Business Park is located at the junction of the A19 and A1231 Sunderland Highway, adjacent to the new Nissan gigafactory with convenient access off Nissan Way.

The local area occupiers include Nissan, Hyderdrive, Brenntag, Vantec and ASDA.



Turbine Business Park / Sunderland / SR5 3NZ



## Accommodation Summary







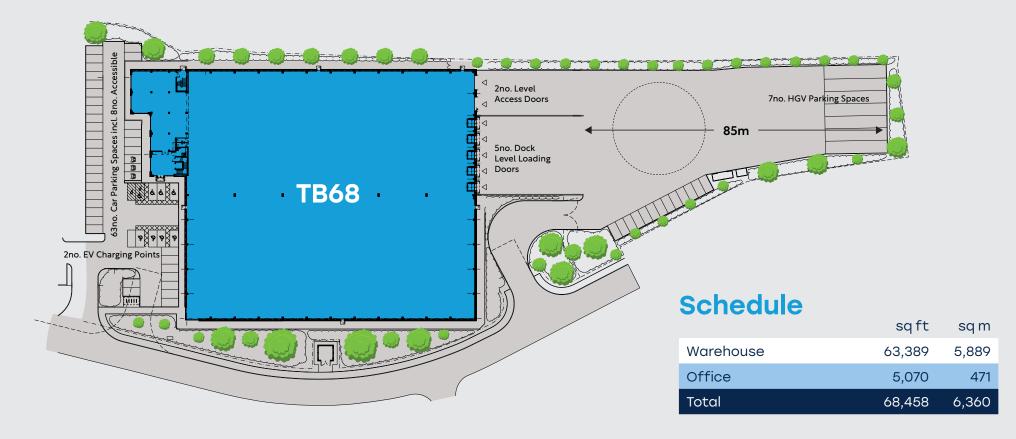


Description				All units
Permitted Use B2 (General Industrial) & B8 (Storage and Distribution)				
BREEAM Rating				Very Good
EPC				А
	ТВ68	TB51	TB29	ТВ20
Site Area	3.66 acres	2.51 acres	1.45 acres	0.95 acres
Site Coverage	43%	46%	46%	49%
Yard Depth	85m	50m	31m	29m
Total Area (sq ft)	68,458	51,376	29,429	20,236
Warehouse (sq ft)	63,389	45,833	25,909	17,190
Office (sq ft)	5,070	5,543	3,520	3,046
Floor Loading Capacity Per sq m	50kN	50kN	50kN	50kN
Dock Level Loading Doors	5	3	-	-
Level Access Loading Doors	2	3	3	3
Clear Internal Height	10m	10m	8m	8m
HGV Spaces	7	5	-	-
Car Parking Spaces	63	51	30	12
EV Charging Points	2	2	2	2
Power Supply	635kVA*	470kVA*	270kVA	275kVA
Solar PV**	480 kWp	360 kWp	-	-

\*Power supply can be upgraded to 3MVA.

\*\*Maximum system size implied from roof coverage and loading capacity.

## Accommodation: TB68





#### Specification







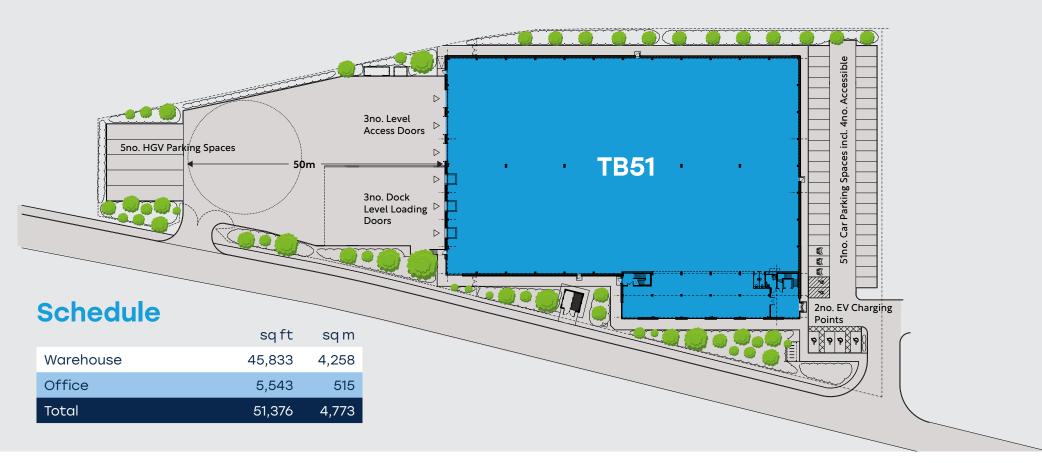








## Accommodation: TB51



### Specification







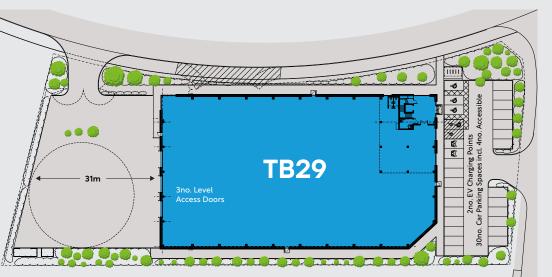












# LET Accommodation:



#### Specification





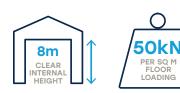
JUIEUUIE		
	sq ft	sq m
Warehouse	25,909	2,407
Office	3,520	327
Total	29,429	2,734





Let to: Rheal

#### Specification



#### Schedule

	sq ft	sq m
Warehouse	18,000	1,672
Office	2,000	186
Total	20,000	1,858







## Location





Sunderland is recognised as a prime industrial location in the North East. Turbine Business Park is located between the A1(M) and A19 with nearby occupiers such as Asda, Hyderdrive, Brenntag, Vantec, Nissan UK and several Tier One suppliers. The ports of Sunderland and Tyne, Newcastle International Airport and East Coast Mainline rail stations at Durham and Newcastle are all in close proximity to the Grade A units.

ROAD	
A19	1.8 miles
A194	3.8 miles
A1 (M)	4.3 miles
Newcastle	12 miles
Leeds	98 miles
Hull	142 miles

#### AIL STATIONS

NORWICH

Sunderland	6 miles
Newcastle	12 miles
Durham	14.5 miles
SEAPORTS	

Sunderland	6.5 miles
Port of Tyne -	
South Shields	7.3 miles

Two Industrial Units TB68 / TB51

## Contacts



#### **Danny Cramman**

danny.cramman@avisonyoung.com 0191 269 0068



Simon Hill simon@htare.co.uk 0191 245 1234

## CBRE

#### Dave Cato dave.cato@cbre.com 0113 394 8821

MISREPRESENTATION ACT: Avison Young, HTA Real Estate and CBRE for themselves and for the vendors or lessors of this property, whose agents give notice that: a) all particulars are set out as general outline only for the guidance of intending purchasers or lessees, and do not comprise part of an offer or contract: b) all descriptions, dimensions, references to condition and necessary permissions for use and occupation, and other details are given in good faith and are believe to be correct but any intending purchasers or tenants should not rely on them as statements or representations of fact but must satisfy themselves by inspection or otherwise as to the correctness of each of them. c) no person in the employment of Avison Young, HTA Real Estate and CBRE has any authority to make any representation of warranty whatsoever in relation to this property.

## TURBINE WAY SUNDERLAND

Turbine Business Park / Sunderland / SR5 3NZ What3words /// rewarding.patch.grid

A development by:



block-industrial.com/turbine-way